Item No. _____

Quantity ___

BEVERÂGE-AIR®

Commercial Refrigeration Equipment General Specifications

The BM23 and its companion club model BM23C provide mobility with application (home, club, hospitality). With full keg capacity and heavy-duty, forced air refrigeration, beer is dispensed ice cold every time.

Standard construction includes wear resistant vinyl on steel exteriors with black the most popular vinyl choice. Top is made from heavy-duty stainless steel including drip tray for easy cleaning. Glass rail is standard on club model. Club model features glass storage area below an easy glide, stainless steel lid. Four-inch (4") heavy-duty swivel casters are standard.

Three-inch (3") insulated tower with single faucet is included with BM23. BM23C includes 2 1/2" insulated tower with single faucet. Each tower is adapted to have a continuous source of cold air channeled into it to keep beer at its coldest, best quality when dispensed.

Inside construction utilizes galvanized steel for walls and ceiling. Reinforced floors and doorsill are made from heavy-duty stainless steel to provide lasting service. Door is self-closing with key lock. Magnetic gasket provides positive door sealing.

Cabinet insulation is foamed-in-place polyurethane (CFC free) which helps to provide maximum operating efficiency and strengthen the overall construction. Refrigerant used is R134a, which is CFC free for full compliance to all environmental concerns. A cord and plug is provided for electrical connection.

DRAFT BEER EQUIPMENT BARMOBILE PORTABLE DRAFT BEER DISPENSERS BM SERIES

MODELS: BM23 BM23C







Made in USA http://www.Beverage-Air.com

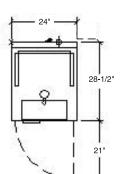
Model Specified	Store#
Location	Quantity

BEVERAGE-AIR.

Barmobile

Models: BM23/BM23C

MODEL	BM23	BM23C
EXT. DIMENSIONAL DATA		
Net Capacity (cubic ft.) Net Capacity (liters)	7.8 198	7.8 198
Length Overall (inches) Length Overall (mm)	24" 609	24" 609
Depth (inches) less handle Depth (mm) less handle	28 ¹ /2" 724	28 ¹ / ₂ " 724
Height Overall (3" Casters) (mm)	37 ¹ / ₂ " 953	39" 990
Depth with Door Open 90°	49 ¹ /2"	49 ¹ /2"
Clear Door Width (inches)	19 ³ / ₄ x 27 ³ / ₄	19 ³ / ₄ x 27 ³ / ₄
Number of Shelves	1	1
Number of Kegs (straight wall)	1	1
ELECTRICAL DATA		
Full Load Amperes 115/60/1	4.0	4.0
Full Load Amperes 220/50/1	2.1	2.1
REFRIGERATION DATA		
Refrigerant	134a	134a
Horsepower	1/5	1/5
WEIGHT DATA		
Gross Weight (Crated lbs) Gross Weight (Crated kg)	167 75.8	171 77.6



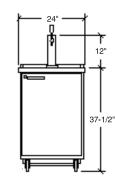
BM23 Top

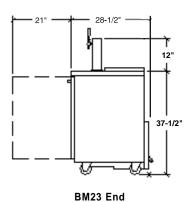
24"

BM23C Top

28-1/2"

21'



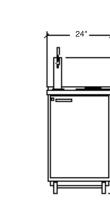


BM23 Front

Ť

12"

37-1/2"



BM23C Front

