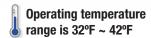
BACK BAR & DIRECT DRAW KEG REFRIGERATOR

EBD – Series Model: EBD2-BB





















Options

- 2 1/2" and 4" diameter casters (3 1/2" and 5" overall height)
- Dual faucet tower

Cabinet Construction

Heavy duty stainless steel countertop, textured and laminated black vinyl exterior. Galvanized steel interior wall and high quality stainless steel floor. 1 3/4" thick high density foamed-in-place polyurethane insulation. Built-in caster thread receptacles.

Refrigeration System

- Side mounted condensing unit
- Oversized condenser and evaporator coils quickly achieve and maintain desired temperature
- Forced-air cooling with oversized evaporator fan motors providing balanced airflow throughout cabinet to ensure faster temperature drop
- Removable side panel and slide-out condensing unit for convenient repair and
- Environmentally friendly CFC free R-134A refrigerant
- Air defrost controlled by electrical timer
- Copper tube and aluminum fin evaporator with anti-corrosive coating
- Energy efficient condensate drain pan assembly heated by high side copper tube
- Pre-wired and ready to plug, 115V/60Hz/1Ph, NEMA 5-15P

Doors

- Textured and laminated black exterior with galvanized steel interior
- · 1 3/4" thick high density foamed-in-place polyurethane insulation
- One piece snap-in magnetic door gasket for easy replacement
- · Heavy duty recessed door handles for a flat surface
- · Door locks

Draft Arm

- NSF approved 3" diameter insulated stainless steel draft arm with air distributor
- One single faucet draft arm

Lighting

Shielded vertical LED interior lighting with on/off switch for energy saving, less heat generation and enhanced illumination (available from 2015 models)

Shelving

- Two epoxy coated wire shelves
- Stainless steel pilasters and shelf clips

Temperature Control

- Factory preset temperature, 35°F
- · Temperature setting range from 32°F to 42°F
- · Easy to set analog thermostat

Model	# of	# of	# of 1/2	Capacity *	НР	Capacity Refrigerant 20oz.	Power An	Amps	Crated	Exterior Dimensions			
Model	Doors	Shelves	Barrels	(Cu. Ft.)	•••	nonigorant	Cans / Bottles	(V-Hz-Ph)	Allips	Weight	L	\mathbf{D}^{\dagger}	H*
EBD2-BB	2(SD)	2	(1) 1/2	20.09	1/4+	R-134A	280 / 192	115-60-1	4.50	280lbs (127kg)	57 3/4" (1466 mm)	27 1/8" (688 mm)	37 1/8" (944 mm)

SD: Solid Door I +: Depth does not include protruding door handle

* : Height does not include tower

Specifications subject to change without notice.

BACK BAR & DIRECT DRAW KEG REFRIGERATOR

EBD - Series Model: EBD2-BB

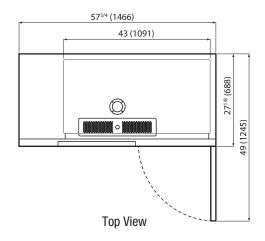


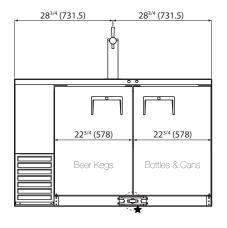
let capacity	cu. ft.	20.09 (568.9 cu l)					
	Length Overall in.	57 3/4" (1466)					
Exterior (mm)	Depth Overall in. [†]	27 1/8" (688)					
()	Height Overall in. [₩]	37 1/8" (944)					
Crated Weig	ht	280lbs (127kg) 2 (Solid Door)					
of Doors							
of Shelves		2 (2) 1/2					
of 1/2 Bar	rels						
Capacity 20	oz. Cans / Bottles	280 / 192					
Shelf Size Lo mm)	ength x Depth in.	20 7/8" x 20 7/8" (530 x 530)					
ELECTRIC	CAL DATA						
/oltage (V-H	z-Ph)	115-60-1					
ull load am	peres	4.50					
eed wires v	vith Ground	3					
Cord Length	ft.	9					
REFRIGERATION DATA							
Refrigerant		R-134A					
Compressor	H.P.	1/4+ HP					
BTU/HR ^a (k	(cal/h)	2075 (523)					

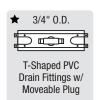
Specifications subject to change without notice.

- † : Depth does not include protruding door handle.
- ★ : Height does not include tower.
- a: Based on evaporating temperature of 23°F(-5°C) & Condensing temperature of 131°F(55°C).

Dimensions inches (mm)







Front View

