

# 3024DWR • 24" Independent Dual-Zone Drawer Model • Modular 3000 Series







INTEGRATED SOLID



INTEGRATED SOLID (STAINLESS HANDLELESS PANEL)\*

# **FEATURES & BENEFITS**

- Volume of 4.5 cu ft holds up to 90 bottles (12 oz) or 142 cans (12 oz)
- Temperature range: 34°F 70°F
- Convection cooling system rapidly and efficiently takes items to the set temperature
- U-Select<sup>®</sup> Control offers five distinct modes: Beverage: 34°F - 65°F, Deli: 34°F - 40°F, Market: 34°F - 40°F, Pantry: 34°F - 70°F, Root Cellar: 45°F - 55°F
- U-Select® Control with digital OLED display
- · Independently controlled dual-zones

# INTERIOR/EXTERIOR

PERFORMANCE

- · Black interior is illuminated with LED theater lighting
- Equipped with 2 full-extension soft-close robust stainless drawers
- Upper drawer includes Slide and Divide bin organizer
- The lower drawer is large enough to fit 2 one-gallon containers with additional space for more storage

# INTEGRATION

- Adjustable grille can be shifted front-to-back and up-and-down
- Integrated model requires 3/4" custom panel of your choice, or can accept U-Line Euro Style Handleless Stainless Panel Accessory (must be ordered separately)
- Grille can accept an integrated toe-kick
- Four independently adjustable leveling legs; rear legs are adjustable from the front for ease of installation

### **MODEL DETAILS**

Model	Voltage/Hz	Door Swing	Finish	Shipping Weight
U-3024DWRS-00B	115 / 60	Drawers	Stainless Solid	166 lb
U-3024DWRINT-00B	115 / 60	Drawers	Integrated Solid	158 lb

# **ACCESSORIES**

Model	Description	Finish	Shipping Weight
80-54462-00	Professional Drawer Handle, 1 1/4" Diameter	Stainless	2 lb
U-DWRESP60S*	Euro Style Handleless Panel, 24" Solid Drawers (2 panels)	Stainless	14 lb

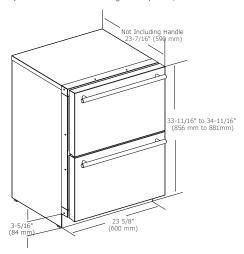
<sup>\*</sup>Installs on integrated models.



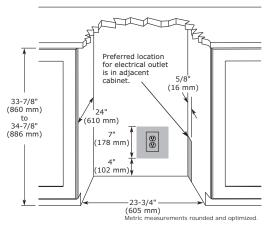
# Modular 3000 Series • 24" Independent Dual-Zone Drawer Model • 3024DWR

# **DIMENSIONS**

Dimensions shown apply to all finishes, including Integrated (INT) models with  $34^{\prime\prime}$  integrated panel/frame installed.



### **CABINET CUT-OUT**



# **INSTALLATION NOTES**

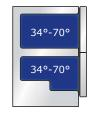
No additional clearance around sides, top or rear of unit is needed for ventilation.

Do not obstruct front grille air flow.

# **SPECIFICATIONS**

Model	3024DWR	
Amps: Running	1.2	
Capacity: Bottle (12 oz)	90	
Capacity: Can (12 oz)	142	
Capacity: Volume (cu ft)	4.5	
Control Type	U-Select®	
Dimensions: Product Depth	23 7/16" / 590 mm	
Dimensions: Product Height	33 <sup>11</sup> / <sub>16</sub> " / 856 mm	
Dimensions: Product Width	23 %" / 600 mm	
Energy Consumption: Avg. Per Year	300 kWh	
ENERGY STAR	No	
Panel Height	14 <sup>15</sup> / <sub>16</sub> " / 379 mm	
Panel Thickness	<sup>3</sup> / <sub>4</sub> " / 20 mm	
Panel Type	Solid Panel	
Panel Width	23 ½" / 595 mm	
Product Weight: Max	156 lb	
Refrigerant Type	R600a	
Sabbath (Star K Certified)	Yes	
Temperature Range	34°F - 70°F	

### **COOLING SYSTEM**





# **ELECTRICAL REQUIREMENTS**

This unit requires a grounded, polarized 115 VAC, 60 Hz, 15 A power supply (normal household current).







Please visit u-line.com to view this model's User Guide & Service Manual. All Specifications are subject to change without notice.